

Strategic Placement

By

Dr Efe Agbamu

Assistant Superintendent - Office of Multilingual Learning



Why use strategic placement?



Equity in education

Quality supplemental service


Effective collaboration and co-teaching







Maximize the amount of collaborative potential between EL and content teachers.




Minimize the isolation of emergent bilinguals.





Maximize the amount of service to each EL student.



Minimize the number of classrooms each EL teacher serves.



How to Strategically Place Students in Elementary classes



Step One

Determine the percentage of ELs in the school.




For Schools with 10 - 20% EL Strategic Placement = Placing all direct serve ELs in one classroom at a grade level




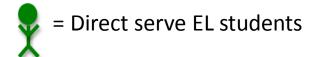
Classroom 1

EL cluster room

Classrooms 2 and 3












For Schools with 30 - 40% EL Strategic Placement = Placing higher need ELs in two or less classrooms per grade level




Classrooms 1 and 2

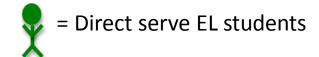
Cluster level 1 and 2 ELs



Classroom 3

Cluster level 3 and 4 ELs









For Schools with **50 - 70%** EL


Strategic Placement = Creating heterogeneous grouping for ELs by language development and academic need across the classes at each grade level.



Classrooms 1, 2 and 3

Els at a variety of levels in each classroom.

Classes are balanced by academic and language development need









How to Strategically Place Students



Step Two

Identify the number of students at each ELP level



Step Three

Place EL students in classes in order to maximize service



Strategic Placement of EL Students Small school with 17% EL



	Classroom 1	Classroom 2	ELL/Total students
Kindergarten	5/24	5/24	10/48
First Grade	8/25	<mark>2</mark> /25 *	10/50
Second Grade	7/25	3 /26 *	10/51
Third Grade	7/28	<mark>2</mark> /29 *	9/57
Fourth Grade	7/26	1/26 *	8/54
Fifth Grade	5/27	<mark>2</mark> /27 *	7/54

Pink denotes number of ELs

Yellow shading denotes EL direct service/collaborative co-teaching classrooms

Blue shading denotes monitor and indirect service rooms

^{*}Former ELs as well as level 5 ELs may be placed in this classroom for monitoring.



Strategic Placement Considerations



- Native language
- Equity for students before equity for teachers
- Needs of students before needs of teachers
- Training for clerks